

NOAA FISHERIES

Fisheries Statistics Division NMFS Southeast Fisheries Science Center Miami, FL


2024 Gulf Menhaden Fishery Update



GSMFC - Fall Meeting October 15, 2024

2024 Landings through September 30

- 335,551 metric tons or 1.1 billion standard fish
 - Decreased <u>15%</u> from 2023 (415,964 mt) for equivalent time
 - Decrease <u>18%</u> from the previous 5-yr average (435,014 mt) for equivalent time



THE MURHAINN FIGHERMY. Same of Freingeren in both of element Plying the basis ary take. (Bush Y, et al.), and (Basis constants in b 10, march.)



2024 Landings by Month

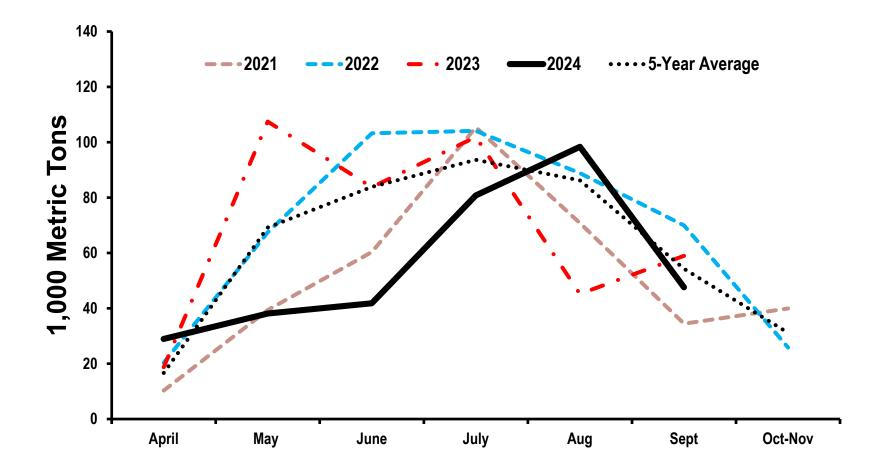
Month	Landings (Metric tons)	
April	28,918	
Мау	38,102	
June	41,814	
July	80,774	
August	98,365	
September	47,578	
Total	335,551	







2024 Landings by Month





Port Samples

 Samples have been aged through 2023 for ongoing stock assessments



2024 – Vessel Participation

- 33 vessels participating in 2024
 - 27 vessels actively fishing
 - 6 run boats







Estimate of Nominal Fishing Effort through September, 2024

- Nominal Fishing Effort through Sep 2024
- Nominal Fishing Effort through Sep 2023
- Decreased 4.3% from 2023

232,528 v-t-wks

242,900 v-t-wks





2024 Projected Total Landings

•	Reported landings through September 2024		335,551	
•	Mean landings for Oct/Nov 2019-2023	+	31,170	

2024 Projected Landings

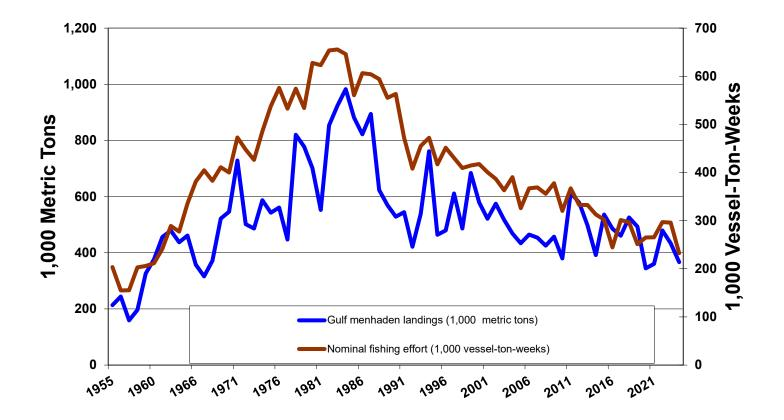
366,721

- Decrease of 15.5% from 2023 (434,118 mt)
- Decrease of 15.7% from 5-year Average (435,014 mt)



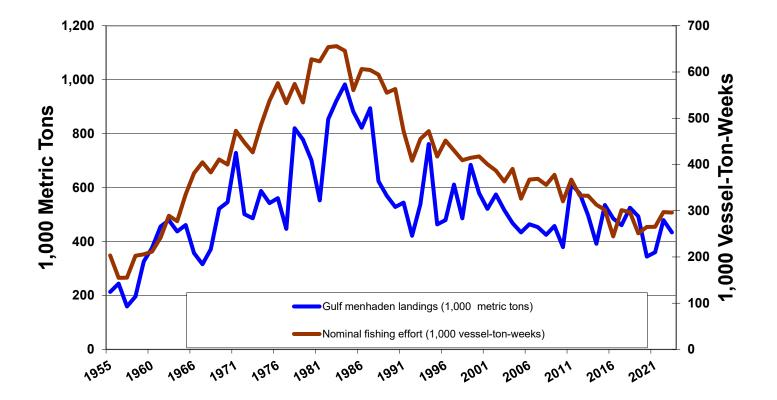


Historical Landings and Nominal Fishing Effort, 1955-2023





Historical Landings and Nominal Fishing Effort, 1955-2024* (Includes Projected Landings)





How do "projected" 2024 landings compare to the March 2024 Forecast?

• 2024 projected landings

- 366,721 mt
- Forecast for 2024 season 412,668 mt
 - 2024 landings may be 11.1% lower than our Forecast in March 2024



Preliminary 2025 Forecast

<u>Assuming:</u>

- Projected 2024 landings
- 2024 nominal fishing effort
- 2025 nominal fishing effort estimate of

- ~ 366,720 mt ~232,528 v-t-wks
- ~282,200 v-t-wks

• Preliminary Forecast for 2025

~382,402 mt



